

voltage transformer - 230..400 V - 1 x 24 V - 250 VA

ABL6TS25B

1 To be discontinued on: 01 June 2023

1 To be end-of-service on: 01 June 2025

Main

| Range of product | Modicon Transformer Optimized | | | | |
|---------------------------------------|--|--|--|--|--|
| Product or component type | Safety and isolation transformer | | | | |
| Rated power in VA | 250 VA | | | | |
| Input voltage | 230 V AC single phase, terminal(s): N-L1 400 V AC phase to phase, terminal(s): L1-L2 | | | | |
| Output voltage | 24 V AC | | | | |
| Secondary winding | Single | | | | |
| Protective cover | Without | | | | |
| Ambient air temperature for operation | -2050 °C | | | | |

| Complementary | |
|------------------------------------|---|
| Input voltage limits | 360440 V 207253 V |
| Network frequency limits | 4763 Hz |
| Input voltage tolerance | +/- 15 V |
| Efficiency | 90 % |
| Power dissipation in W | 27.8 W |
| Output sustained overvoltage | 6 % (no load, hot state) |
| Maximum voltage drop at rated load | 0.1 % |
| No load losses | 12.5 W |
| Short-circuit voltage | 0,0551 |
| Output protection type | Against overload, protection technology: with additional protection fuses or circuit-breakers in Selection of Protection Against overvoltage, protection technology: with additional protection fuses or circuit-breakers in Selection of Protection Against short-circuits, protection technology: with additional protection fuses or circuit-breakers in Selection of Protection |
| Connections - terminals | For input connection: screw type terminals, connection capacity: 5 x 4 mm² AWG 11 For input ground connection: screw type terminals, connection capacity: 1 x 4 mm² AWG 11 For output connection: screw type terminals, connection capacity: 2 x 4 mm² AWG 11 |
| Marking | CE |

Fixing mode

By 4 screws diameter: 5.8 mm on vertical panel, operating position: horizontal

By 4 screws diameter: 5.8 mm on vertical panel, operating position: vertical

| Operating altitude | 3000 m |
|-----------------------------|----------|
| Electrical insulation class | Class B |
| Width | 120.0 mm |
| Height | 93.0 mm |
| Depth | 122.0 mm |
| Net weight | 4.12 kg |

Environment

| Product certifications | UR EAC DNV-GL |
|-------------------------------------|--|
| Standards | UL 506 |
| IP degree of protection | IP20 |
| Environmental characteristic | EMC conforming to EN 62041 Safety conforming to EN 61558-1 Safety conforming to EN 61558-2-6 |
| Protective treatment | TC |
| Ambient air temperature for storage | -4080 °C |
| Overvoltage category | Class I conforming to VDE 0106-1 |
| Dielectric strength | 2000 V between winding and ground 4000 V between primary and secondary |

Packing Units

| Unit Type of Package 1 | PCE |
|------------------------------|------------|
| Number of Units in Package 1 | 1 |
| Package 1 Height | 20.000 cm |
| Package 1 Width | 20.000 cm |
| Package 1 Length | 25.000 cm |
| Package 1 Weight | 4.363 kg |
| Unit Type of Package 2 | P06 |
| Number of Units in Package 2 | 30 |
| Package 2 Height | 75.000 cm |
| Package 2 Width | 60.000 cm |
| Package 2 Length | 80.000 cm |
| Package 2 Weight | 142.960 kg |

Offer Sustainability

| Sustainable offer status | Green Premium product | | | | |
|----------------------------|--|--|--|--|--|
| REACh Regulation | REACh Declaration | | | | |
| EU RoHS Directive | Pro-active compliance (Product out of EU RoHS legal scope) EU RoHS Declaration | | | | |
| Mercury free | Yes | | | | |
| China RoHS Regulation | China RoHS declaration | | | | |
| RoHS exemption information | Yes | | | | |
| Environmental Disclosure | Product Environmental Profile | | | | |
| PVC free | Yes | | | | |

California proposition 65

WARNING: This product can expose you to chemicals including: Lead and lead compounds, which is known to the State of California to cause cancer and birth defects or other reproductive harm. For more information go to www.P65Warnings.ca.gov

Contractual warranty

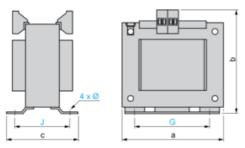
Warranty

18 months

ABL6TS25B

Dimensions Drawings

Dimensions



Dimensions in mm

| а | b | С | G | J | Ø |
|-----|-----|----|----|------|-----|
| 120 | 122 | 93 | 90 | 74.5 | 5.8 |

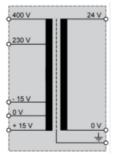
Dimensions in in.

| а | b | С | G | J | Ø |
|------|------|------|------|------|------|
| 4.72 | 4.80 | 3.66 | 3.54 | 2.93 | 0.23 |

ABL6TS25B

Connections and Schema

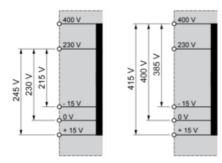
Internal Scheme



ABL6TS25B

Connections and Schema

Primary Voltage Wiring



ABL6TS25B

Connections and Schema

Secondary Voltage Wiring



Recommended replacement(s)